





PEFRA offers reliable in-house transportation of goods at the highest level - and nothing more. But certainly nothing less.

Company success depends on a wide range of factors. Dependency on the flow of materials and flexibility of production is essential with production operations. PEFRA products and solutions are used in all key parts of successful companies and have been providing their essential service discreetly and without complaint for decades.

Every product is defined by the combination of the highest quality of material and production, product performance designed around safety and durability, and long-term reliable replacement-part and servicing strategies.



With the invention of the E-Boy in the 50s, PEFRA met the urgent requirement of the economy for more flexible mobility. The constant development and integration of reliable innovations are cornerstones of PEFRA's fundamental ideas.

We are always a few steps ahead of our customers' expectations in terms of safety and reliability.









## Performance and perseverance as a design principle.

PEFRA is a leading manufacturer of industrial vehicles with a comprehensive programme consisting of: Electric towing tractors and platform trucks, industrial trailers, self-propelled platform trucks, rail and undercarriages.





Product finder / tips / suggestions In-house goods transport

### Why have a product finder?

The route to your model.

Our vehicles are not loved - they are used.

Commercial investments are not emotional decisions. Your company's requirements decide the choice of products and transport solution. Decisions in this area are long term and contribute significantly to the success of your company. We have put together the most important questions as a guide for procuring an in-house transport system.

Electric towing tractors - Pages 8-13, Electric platform trucks - Pages 14-17, Industrial trailers - Pages 18-23, Platform trucks/specialist vehicles - Pages 26-38, Undercarriage - Pages 39-40

Take the time to base your decision to invest on a secure foundation. Or even better: Speak to us for advice.

Trust in our decades of experience and knowledge from hundreds of projects.



**PEFRA AG:** The German acronym used for our company name shows our focus.

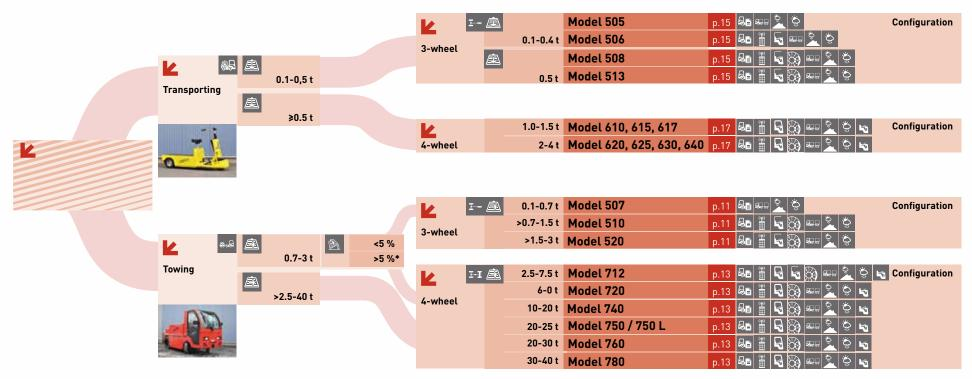
**P** Production **E** Electric vehicle **F** Undercarriages **R** Wheel sets **A** Trailers



Electric platform vehicles.

#### Questions / tips / suggestion Electric platform trucks & towing tractors





The symbols are described on page 43

All transport requirements are different. PEFRA engineers recognise the specific features of your transport environment and develop specialist bespoke solutions for your logistics to fit in with your framework conditions, and not vice versa.

PEFRA vehicles comply with the requirements of domestic and international transport provisions. In each case our specialists ensure that your transport solutions meet all requirements demanded. Verifiable and reliable.

PEFRA engineers calculate the required strength of the drive and ensure that your goods transport gets to where you want it. Our experience is your security - with snow and rain and nor just good weather.





### Overview 3-wheel electric towing tractors

Model	Towing capacity	Tonnage	Load area	Speed	Climbing capacity**	Drive power	Range
Model 507	up to 0.7 t	0.03 t	277 x 600 mm	up to 12 km/h	up to 7 %	1.2 kW, AC	up to 40 km
Model 510	up to 1.5 t	0.03 t	500 x 700 mm	up to14 km/h	up to 8 %	1.5 kW, AC	up to 25 km
Model 520	up to 3.0 t	0.03 t	410 x 700 mm	up to 10 km/h	up to %	1.5 kW, AC	up to 30 km

\*\*5 minutes value with towing capacity









\*Deviations to series configuration

#### Overview 4-wheel electric towing tractors

Model	Towing capacity	Tonnage	Load area	Speed	Climbing capacity**	Drive power
Model 712	up to 6 t	0.1 t	290 x 690 mm	up to 13 km/h	up to 3.5 %	6.0 kW, AC
Model 720	up to 10.0 t	0.1 t	640 x 975 mm	up to 16 km/h	up to 6 %	2 x 5.0 kW, AC
Model 740	up to 20.0 t	0.1 t	1165 x 1220 mm	up to 23 km/h	up to 4 %	28.0 kW, AC
Model 750	up to 25.0 t	0.1 t	1280 x 1275 mm	up to 13 km/h	up to 6 %	2 x 11.0 kW, AC
Model 760	up to 30.0 t	0.1 t	1165 x 1220 mm	up to 16 km/h	up to 5 %	28.0 kW, AC
Model 780	up to 40.0 t	0.1 t	1165 x 1220 mm	up to 16 km/h	up to 3.5 %	28.0 kW, AC

\*\*5 minutes value with towing capacity
You will find technical datasheets and further information at www.pefra.net

There are many options for product versions (performance, setups, special configurations). All transport requirements require particular solutions. PEFRA products always solve problems - contact our information line on +49 8709 9216-0.







### Overview Electric platform truck (Elektro-Boy) 3-wheeled

Model	Tonnage	Towing capacity	Load area	Speed	Climbing capacity**	Drive power
Model 505	0.1 t	0.1 t	640 x 595 mm	up to 12 km/h	up to 12 %	0.75 kW, DC
Model 506	0.4 t	0.6 t	1045 x 595 mm	up to 14 km/h	up to 14 %	1.20 kW, AC
Model 508	0.5 t	0.8 t	1045 x 595 mm	up to 14 km/h	up to 17 %	1.40 kW, AC
Model 513	0.5 t	0.8 t	1350 x 850 mm	up to 14 km/h	up to 14 %	1.50 kW, AC

\*\*5 minutes value with tonnage



Model 625: Hygiene services in confined spaces - specialist model with suction unit

Model 615: Covered structure for transporting vulnerable goods

Model 640: Crane structure - mobile power at all parts of the site







\*Deviations to series configuration

### Overview 4-wheel electric platform trucks

Model	Tonnage	Towing capacity***	Load area	Speed	Climbing capacity**	Drive power
Model 610	1.0 t	up to 3 t	1865 x 1000 mm	up to 17 km/h	up to 10 %	6.0 kW, AC
Model 615	1.5 t	up to 3.5 t	2295 x 1320 mm	up to 24 km/h	up to 9 %	7.5 kW, AC
Model 617	1.5 t	up to 4.5 t	2295 x 1320 mm	up to 24 km/h	up to 15 %	10 kW. AC
Model 620	2.0 t	up to 5.0 t	2295 x 1320 mm	up to 24 km/h	up to 11 %	2 x 4.5 kW, AC
Model 625	2.5 t	up to 6.0 t	2295 x 1320 mm	up to 24 km/h	up to 14 %	2 x 6.0 kW, AC
Model 630	3.0 t	up to 8.0 t	2295 x 1320 mm	up to 24 km/h	up to 17 %	2 x 7.5 kW, AC
Model 640	4.0 t (up to 8.0 t)****	up to 10 t	2500 x 1320 mm	up to 22 km/h	up to 10 %	20.0 kW, AC

\*\*5 minutes value with tonnage

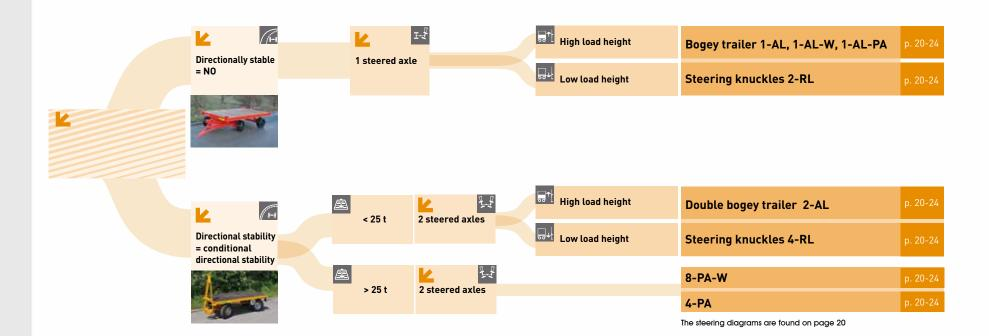
\*\*\*\*can be loaded up to 8.0 t

can be loaded up to 8.0 t



#### Questions/tips/suggestions Industrial trailers



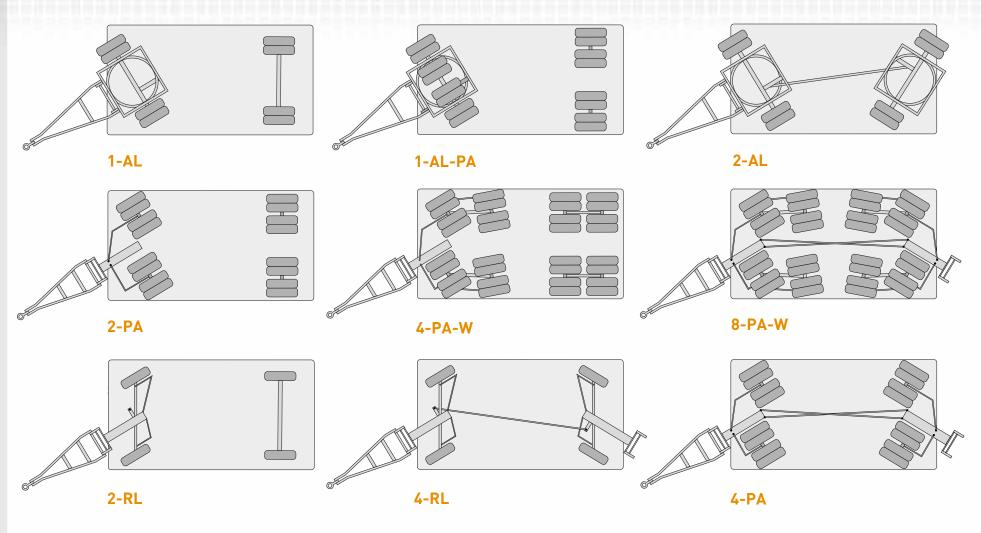


Trailer fleets provide logistical flexibility. The expected benefit is only created by combining technology and function. Your individual solution is based on our experience with projects. Ask us for advice.

The structure and design of PEFRA industrial trailers are extremely robust and a reliable tool. The interaction of the design details in connection with production quality create added value.

PEFRA has many sized versions of industrial trailers. In many cases the bespoke design of the truck bed is worth it for a specific purpose - you benefit from production and finishing under one roof. Made in Germany. Made by PEFRA.





Abbreviation	Model	Special feature	
AL	Axle steering	Manoeuvrability	
PA	Floating axle	more even wheel load	
RL Wheel steering		tilting	
w	Longitudinal rocking	even wheel load	



#### Overview Industrial trailers

Model	Tonnage	Tyres	Steering systems
Model 3420	4 t at 6 km/h	Air - solid rubber	1-AL
Model 3060	1 t at 6 km/h	Elastic - solid rubber	1-AL, 2-AL
Model 4200	12 t at 6 km/h	Air, SE elastic solid rubber	4-PA
Model 4150	12 t at 6 km/h	Elastic - solid rubber	2-RL, 4-RL
Model 4000	2.3 t at 15 km/h	Air, SE elastic solid rubber	2-RL, 4-RL
Model 4300	30 t at 6 km/h	Elastic - solid rubber, Vulkollan	8-PA-W

You will find technical datasheets and further information at www.pefra.net

There are many options for product versions (performance, setups, special configurations). All transport requirements require particular solutions. PEFRA products always solve problems - contact our information line on +49 8709 9216-0.



Paper reel trailer

Nothing is too long to be transported - the long item trailer

Transport - secure and bespoke











Transport of long material with stainless-steel draining trough

Tipping trailer for transporting cardboard



### Folk music and crime thrillers,

,There is no business like show business' – Film and series productions have laws of their own. Creativity, spontaneity, hustle & bustle. To ensure the most important accessories (sets, scenery) being in place on time, those involved with broadcasting companies rely on the performance of PEFRA industrial trucks.

### 110 years of furniture.

It is a long way from the wood to the finished bedroom. The PEFRA platform truck with powered roller tracks takes up to 18 t and effortlessly distributes raw materials or completed pieces of furniture at a maximum speed of 10 km/h - high tech included: Track guidance by means of induction. Including PEFRA safety system: EMERGENCY SHUT-OFF and EMERGENCY STOP buttons on all corners as well as two laser scanners on the front. Safety and reliability with flexible furniture production at Rauch Möbelwerke GmbH.

## Stay clean!

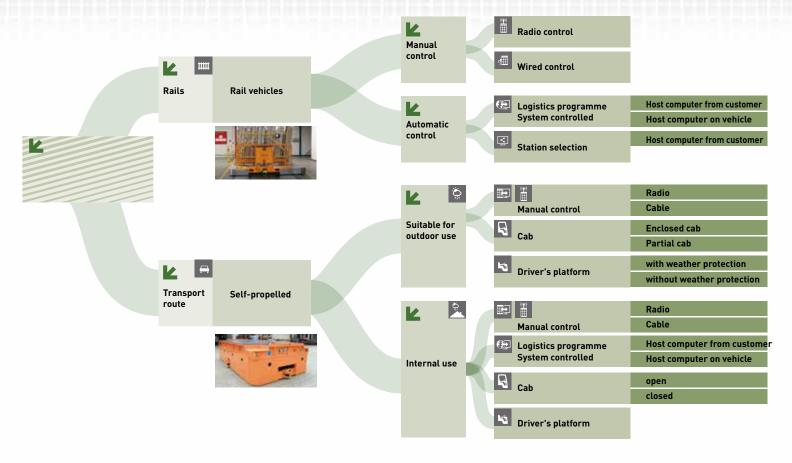
A modern industrial laundry adapts flexibly to the widest range of customer wishes. Certified processes ensure quality and reliability. Urzinger Textile Management relies on PEFRA industrial trucks to transport over 100 t of laundry every day.





#### Questions/tips/suggestion Self-propelled/platform trucks





The symbols are described on page 43

PEFRA's know-how with self-propelled/platform trucks is second to none. We will be glad to assist you with planning and advise you about the many possibilities for using this forward-looking technology.

The more complex the technology, the more important it is to use solutions that meet the requirements of performance and integration. Our different industry solutions highlight our products' wide range of flexibility and practical relevance. Request examples from industries.


Our vehicles are created exclusively in Germany and are planned and manufactured at our headquarters. Our in-house quality standards exceed industry standards and as such are ideally suited for your logistical requirements. Certification is a basic requirement for us.



### Overview Self-propelled platform trucks



Designation: EFW Payload/speed.: 57 t/4 km/h





Designation: EFW
Payload/speed.: 60 t/12 km/h
Propulsion: 40KW 80V



Designation: FTS
Payload/speed.: 56 t/2 km/h
Propulsion: 20KW 80V

### Overview Self-propelled/platform truck

Model	Load capacity	Control	Platform size
Electric walk-along truck (EGW)	up to 70 t	Cable/radio	3000 x 8500 mm
Electric driven vehicle (EFW)	up to 65 t	Cable/radio	3400 x 12000 mm
Driverless transport system (FTS)	up to 63 t	Cable/radio automatic operation	2500 x 5000 mm
Electric rail truck		Cable/radio automatic operation	







**EFW:** 15 t, furniture parts transport

**EGW:** 52 t, press die transport



**EGW:** 35 t, die transport EGW: 40 t, die transport





FTS: 56 t, press die transport

**EFW:** 56 t, press die transport





**EFW:** 15 t, furniture parts transport







**EGW:** 42 t with swap bodies, transport of forged billets

















heavy-duty wheel set: 2.75 t heavy-duty wheel set: 20 t






**Undercarriage:** 1 t



Heavy-duty undercarriage: 3 t Heavy-duty undercarriage: 2 t







**Heavy-duty undercarriage:** 7 t, rear axle with single-pivot steering and steering axles

**Heavy-duty undercarriage:** 7 t, with single-pivot steering **Heavy-duty undercarriage** 





We'll make it brief...

are you still waiting or already leasing?





✓ LEASE

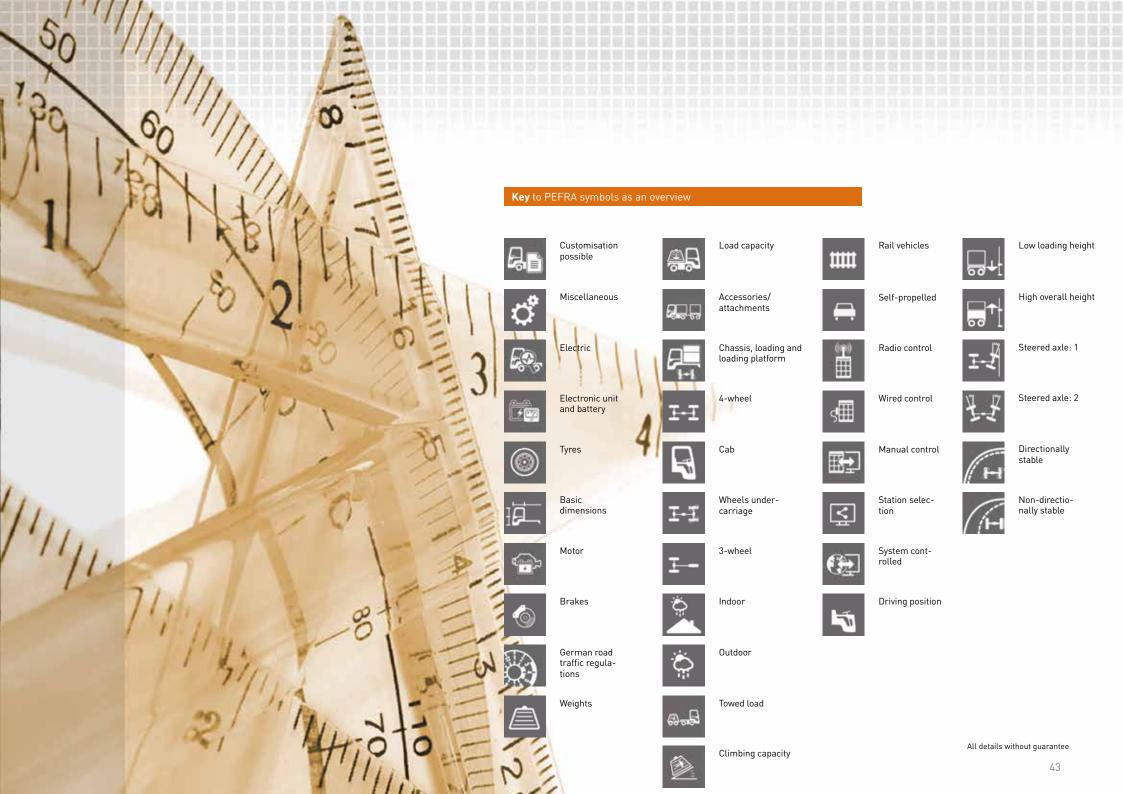




### Found today, leased tomorrow

- ✓ Quick availability
- ✓ Vehicles used in perfect technical condition
- ✓ Technical modification possible for specialist uses on request
- ✓ Individual leasing quote







# creating PEFRA AG Am Bühl 4 84174 Eching/Weixerau

Deutschland Tel. +49 (0)8709 9216-0 Fax +49 (0)8709 9216-14

info@pefra.net www.pefra.net

We recommend our sales & distribution partner:



